JLG PS Series **Telehandlers**



All The Power and Lift You Need.

JLG® PS Series telehandlers are designed to offer optimal productivity, reliability and enhanced performance in heavy duty environments.

Built to take on the toughest of applications, advantageous four speed transmission for extra traction at a range of speed and an industry leading variable displacement piston pump for superior performance - JLG PS Series telehandlers will give you a head start in modern day construction applications.







JLG® PS Series Telehandlers QUALITY AND DEPENDABILITY



FEATURES



Powerful Hydraulics

With a hydraulic pressure of 250 bars, JLG PS Series telehandlers have sufficient power to lift and load.



Ultra-Strong Boom

Lift higher and further with more confidence with a boom strong enough to handle heavy application work.



Our attachments add to the versatility you need for whatever tasks are lined up for the day.



Our telehandlers are manufactured and designed to the highest standards of quality.

Equipment You Can Count On.

We know that when you are at work, you need machines that are designed to offer optimal productivity, reliability and performance in heavy duty environments. That is why our equipment is manufactured to the highest standards in the industry and built to take on the toughest of applications.



Fuel-efficient engine

JLG PS Series telehandlers feature fuel efficient, powerful engines with ultra low exhaust emissions and an open after treatment system.



Powershift Transmission

The Powershift transmission has 4 forward and 3 reverse speed ranges which can be easily controlled through the joystick. Optional 6-speed is available.

JLG® PS Series Telehandlers OPERATOR COMFORT AND VISIBILITY



Reach New Levels of Control and Comfort.

Your job becomes easier when you have a clear view of the job site. The engine position, boom pivot and cab position make for better visibility. While cab-mounted controls, a wrap-around dashboard and easy-to-read gauges let you know exactly what you are doing and where you need to be. Designed with the operator in mind, the spacious cab with suspension seat allows the operator to work in comfort. Optional air conditioning is available on all models.



Cabin Controls

All controls are easy to read and properly placed.



Single Joystick

The joystick operates boom, attachment and travel functions

More Power for More Performance.

JLG engines and powershift transmissions deliver the horsepower, speed and control you need for optimal performance.

All Powershift models benefit from our industry leading, load-sensing, variable displacement piston pump which, with its max. 150 l/min output, allows you to improve lifting performance, cut fuel consumption and reduce cycle times.



Pick, carry and place





Optimal performance

Class leading traction enables smoother traversing across rough terrain without loss of power.



Heavy duty

Heavy duty durable axles and permanent 4-wheel-drive with limited slip differential in the front axles.





All Access for All Terrain.

JLG PS Series telehandlers are designed to take on almost any kind of job. A high ground clearance, with a low center of gravity and 4-wheel drive is a particular advantage traversing rough terrain.

Standard frame leveling on the models equipped with stabilisers adds to your level of efficiency, especially when loading on slopes and uneven terrain. An intelligent boom design with boom ride and float feature, provides comfort for the operator during operation.

CHOOSE YOUR STEERING MODE



Front wheel steer when driving on the road.



All-wheel steer to help reduce the turning radius in confined areas.



Crab steer for sideways movement and precise positioning before lifting.





Frame Levelling

The front axle of the 4014PS and 4017PS keeps you straight on slopes up to 10 degrees.

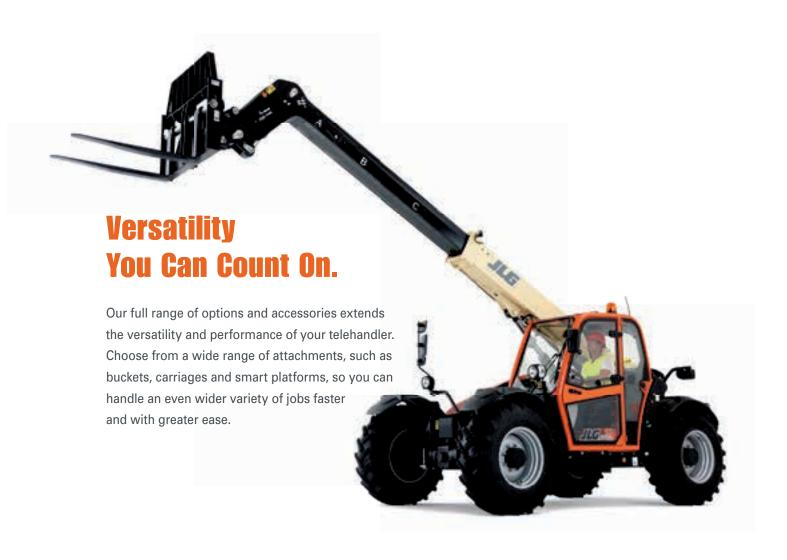
Real Dependability.

The solid overall design of JLG PS Series telehandlers creates a dependable machine, with enough power to handle everyday load and carry activities. Greater stability results in greater operator confidence. No matter what the task or application, JLG PS Series telehandlers can help reach greater heights and performance.



Increase your productivity with lift heights from 6m to 17m.







Enclosed Cab



Hitches



Air Ride Seat



Rotating Beacon



Inclinometer



Sun blind




Molded Floor Mat



Radio Ready Kit



Load stability indicator



Fenders



Brick Guard



Air Conditioning




Arm Rest



Rear Road Lights



Front Road Lights



Boom Work Lights



Cabin Work Lights



Mirrors



Light Material Bucket

Clean up the job site, spread gravel or for loading and leveling.



Standard Carriage

Forks that are fully floating and adjustable side-to-side for efficient load entry and exit.



Manure Bucket

Features a hydraulic grapple arm to assist in job site cleanup.



Fork Positioning Carriage

Provides the ability to adjust the position of each fork independently, allowing the operator to handle a variety of palletized loads without having to leave the cab.



4 in one bucket

Carry out multiple activities with the 4 in one (cylinder operated) bucket.



Side-Shift Carriage

10 cm left and right carriage shift allows for more precise load placement.



Digging Bucket

Dig, scoop and carry debris like gravel or dirt, also used for job site clean up.



2m pallet forks

Ideal for large, flat materials, limiting damage during transport such as drywall or steel plates.



Smart basket

Extend the capabilities of your telehandler and get more work done by lifting material and persons to working heights.



Fork Mounted Lifting Hook

Add versatility to any standard carriage by lifting and lowering objects without changing attachments.



Truss Boom

Allows operator to set trusses and wall sections for wood and steel building construction. Available with or without winch.



Concrete ladie

Increase efficiency that is required to get concrete materials to elevated sites.



Putting Your Work Above Everything.

When it comes to JLG® Ground Support, it's all about you. Your productivity. Your profitability. Your uptime. From the purchase of your first piece of equipment straight through to the training, parts and maintenance that follows.



Maximising your profits. Preserving your cash flow. Let our financing specialists help choose the program designed specifically for your needs.

Aftermarket Parts

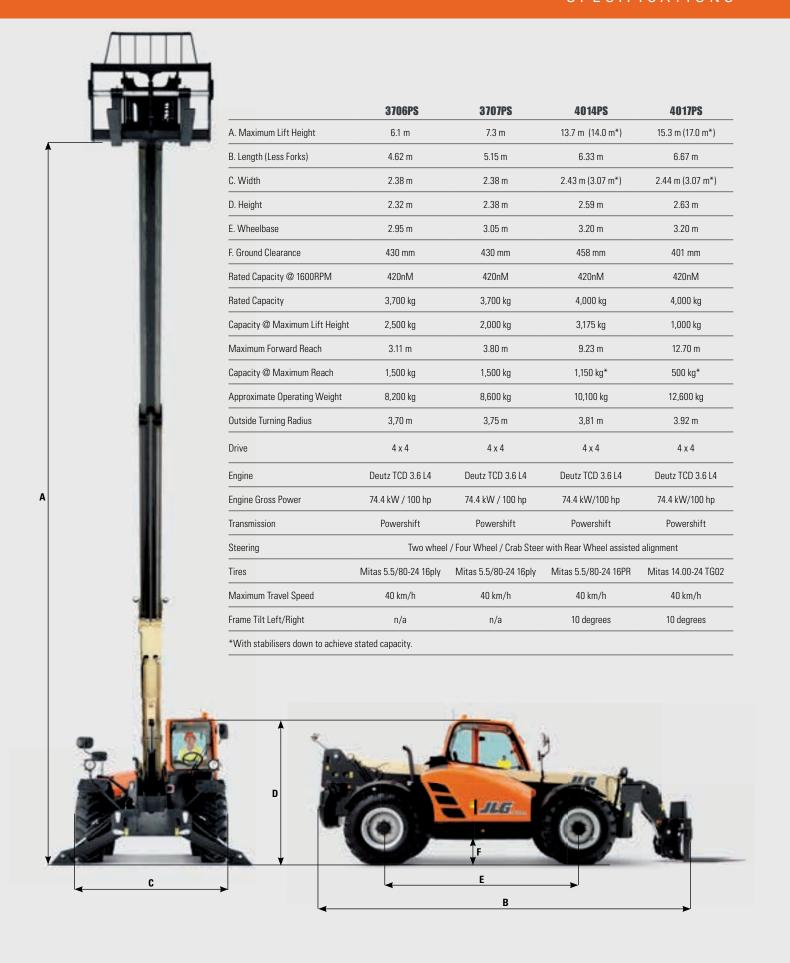
Keep your equipment running at peak performance with genuine replacement parts, accessories, attachments and competitive parts all from one source — JLG.

Training

Knowing your equipment inside and out results in higher productivity on the job. Our instructor-led courses give you the hands-on time you need for success.

Service Centers

Your needs. Your uptime. JLG is on the job to fulfill your every need, from repair, reconditioning, same-day parts and much more. We're here to support you.



Deutschland

Tel: +49 (0) 421 693 5010

JLG Deutschland GmbH

Max-Planck-Straße 21

D-27721 Ritterhude/Ihlpohl (Bei Bremen)

España

Tel: +34 93 772 47 00

JLG Ibérica, SL

Trapadella, 2

Pol. Ind. Castellbisbal Sur

08755 Castellibisbal (Barcelona)

France

Tel: +33 (0) 553 88 31 70

JLG France SAS

ZI Guillaume mon Amy

CS 30204 Fauillet

F-47400 Tonneins

JLG Industries, Inc.

Tel: +1 717 485 5161

Eav. ±1 717 /05 560

1 JLG Drive

McConnellsburg, PA 17233-9553

USA

Italia

Tel: +39 02 9359 5210

JLG Industries (Italia) s.r.l.

Via Po.22

20010 Pregnana Milanese -MI-

Russia

Tel: +7 (495) 967 79 14

Fax: +7 (495) 967 76 00

Oshkosh Rus, LLC

Moscow City Embankment Tower

10 Presnenskaya Naberezhnaya Block C

Moscow 123317

Sverige

Tel: +46 (0) 8 506 59500

JLG Sverige AB

Enköpingsvägen 150

Box 704, SE-176 77 Järfälla

United Kingdom

Tel: +44 (0) 161 654 1000

JLG Industries (United Kingdom) Limited

Bentley House, Bentley Avenue

Middleton, Greater Manchester

M24 2GP

JLG Manufacturing Europe byba

Tel: +32 (0) 89 77 49 74

Fax: +32 (0) 89 77 74 27

Oude Bunders 1034

Breitwaterstraat 12a

B-3630 Maasmechelen Belgium

JLG Industries, Inc.

Tel: +31 (0) 23 565 5665

Fax: +31 (0) 23 557 2493

Polaris Avenue 63

2132 JH Hoofddorp

The Netherlands

www.jlgeurope.com



JLG Industries, Inc. is a leading designer and manufacturer of access equipment and complementary services and attachments.

JLG has manufacturing facilities in the United States, France, Romania, China and Belgium. Customers throughout Europe, Scandinavia, Africa and the Middle East benefit from a network of dedicated sales and service operations designed to deliver the highest levels of support.

JLG is an Oshkosh Corporation company.

